Holymead Primary School

Board Diversity Data

Report Date: 23/11/2023

A note on this report: The data for this report was provided on the basis of consent and was accurate at the time of downloading (see date above).

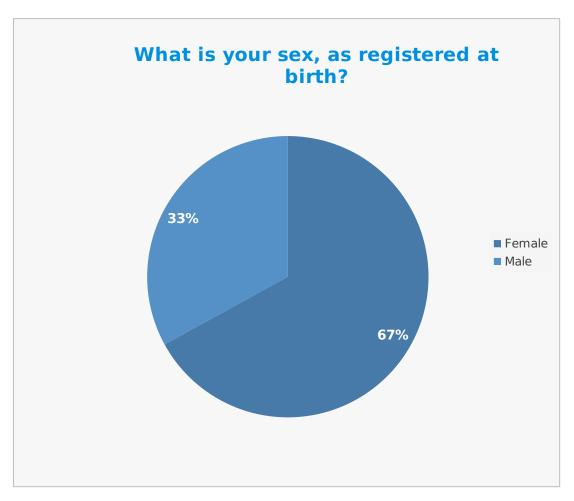
The report only includes information for people allocated to the board's constitution.

To ensure anonymity, the report will only be generated if a minimum threshold of members have filled in their personal information on GovernorHub. Data for each characteristic within the report will also only appear if a threshold has been reached.

Trust and Local Authority/Governance support service level reports will also be available for admins of these wider governance services.

For more information on <u>why</u> we are reporting on this data, <u>how</u> we are collecting it and how we are <u>keeping your data anonymous</u>, please visit our <u>help centre</u>.





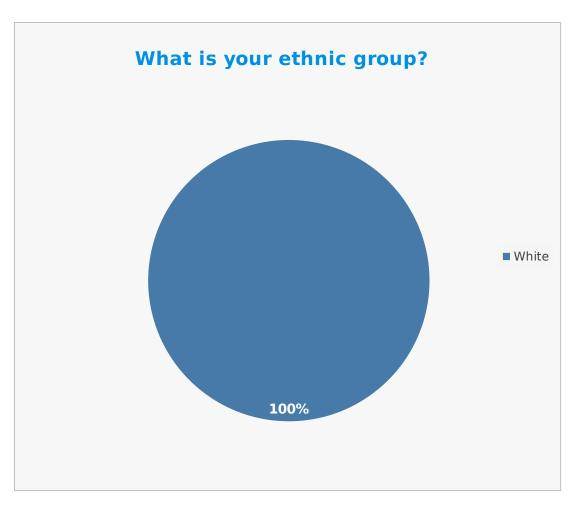
| Gender | Percentage % |
|--------|--------------|
| Female | 67 |
| Male | 33 |





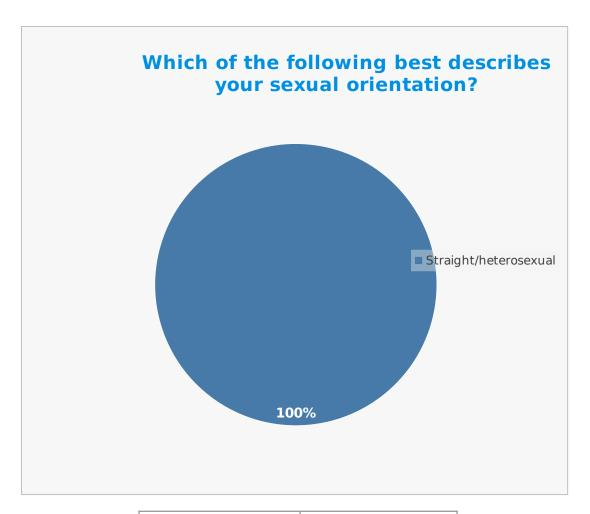
| Same gender as at birth | Percentage % |
|-------------------------|--------------|
| Yes | 100 |





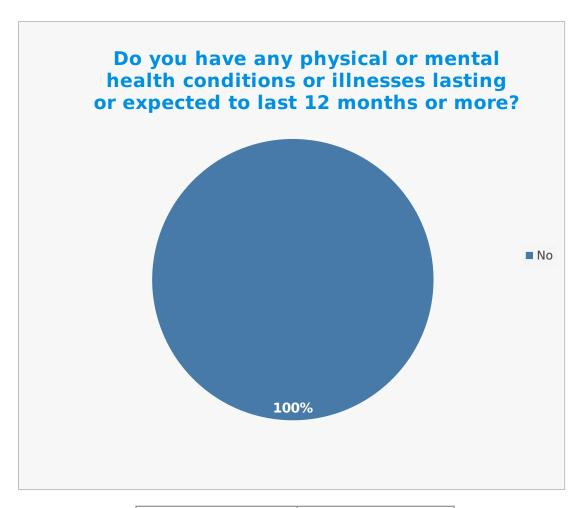
| Ethnicity | Percentage % |
|-----------|--------------|
| White | 100 |





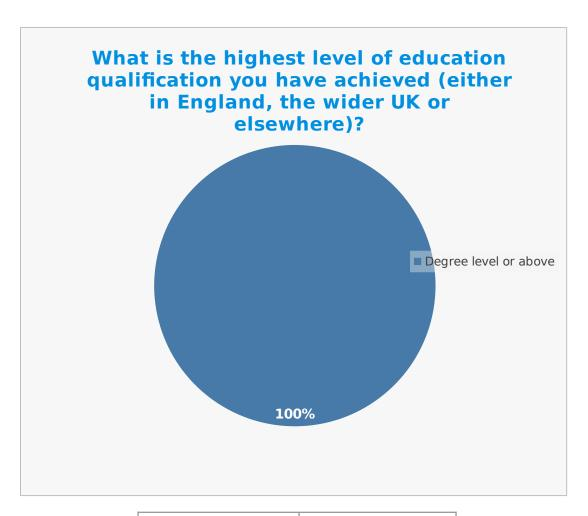
| Sexual orientation | Percentage % |
|-----------------------|--------------|
| Straight/heterosexual | 100 |





| Longterm conditions | Percentage % |
|---------------------|--------------|
| No | 100 |





| Education level | Percentage % |
|-----------------------|--------------|
| Degree level or above | 100 |

